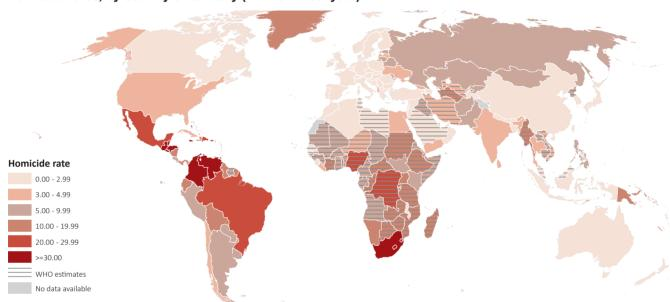


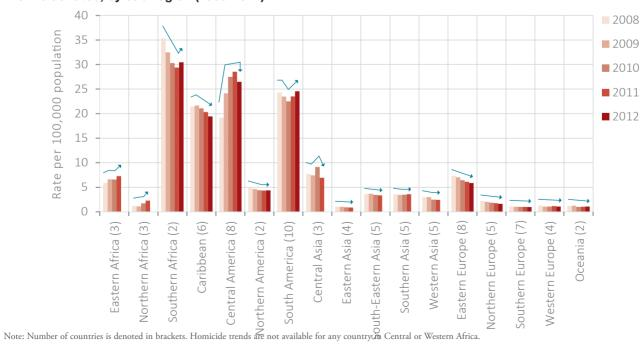
#### Homicide rates, by country or territory (2012 or latest year)



Note: The boundaries and names shown and the designations used on this map do not imply official endorsement or acceptance by the United Nations. Dashed lines represent undetermined boundaries. The dotted line represents approximately the Line of Control in Jammu and Kashmir agreed upon by India and Pakistan. The final status of Jammu and Kashmir has not yet been agreed upon by the parties. The final boundary between the Republic of Sudan and the Republic of South Sudan has not yet been determined. A dispute exists between the Governments of Argentina and the United Kingdom of Great Britain and Northern Ireland concerning sovereignty over the Falkland Islands (Malvinas).

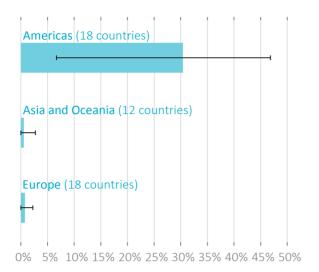
Source: UNODC Homicide Statistics (2013).

## Homicide rates, by sub-region (2008-2012)



Source: UNODC Homicide Statistics (2013).

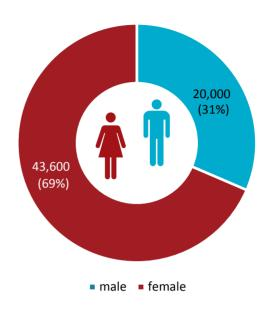
# Percentage of organized crime/gangrelated homicides out of total homicides, by region (2011 or latest year)



Note: The bars refer to the median percentage of homicides involving gangs or organized criminal groups, with the low and high estimates derived from the first and third percentage quartiles within each region.

Source: UNODC Homicide Statistics (2013).

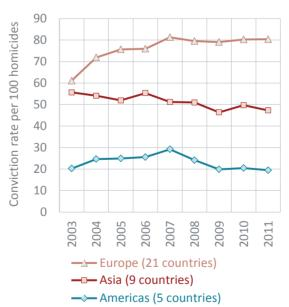
## Male and female victims of intimate partner/ family member homicide (2012 or latest year)



Note: : Estimates based on data for 51 countries.

Source: Elaboration based on UNODC Homicide Statistics (2013).

# Homicide conviction rate, by region (2003-2011)



Note: The conviction rate is the number of persons convicted of homicide divided by the number of homicides in the same year, per 100 homicides.

Source: UN-CTS.